ISUZU RELIABILITY IS EVERYTHING





One very smart choice.

The Isuzu N Series has been Australia's number one light truck for over 30 years*. And no wonder. With its combination of safety, performance, driveability, comfort, low operating costs, productivity and our legendary Isuzu reliability, it's a no-brainer. Choose from single cabs, crew cabs, tippers, AWD and 4x4s with various engines and transmission combinations.



N SERIES

A variety of models.

Our N Series comes dozens of different ways. All the details are a few pages on. But here's the overview. 4x2s, AWDs and 4x4s. Single cabs, crew cabs and tippers.

- Isuzu diesel engines, in three ratings.
 110kW (150PS), 114kW (155PS), 140kW (190PS)
- 5 and 6 speed manual and AMT
- Short, medium and long wheelbases.
- Suspension driver's seat (NPR and NQR single cab).
- First-class cabs come standard with three seats (six or seven seats in crew cabs).
- Isuzu Electronic Stability Control (most models).
- Isuzu multimedia system with 6.2 inch screen
- 4-wheel disc brakes (All 4x2 models).



Narrow cab range.

Where the N Series range starts, but they're anything but basic. 5-speed manual or 6-speed automated manual transmission available on most models. Ready-to-go tipper model, crew cab model and a variety of wheelbases to suit the body type you want.

- Isuzu diesel engine 110kW (150PS)
- 5-speed and 6-speed AMT.
- Short, medium wheelbases.
- First-class cabs come standard with three seats (six seats in crew cabs).
- Isuzu Electronic Stability Control (most models).
- Isuzu multimedia system with 6.2 inch screen
- 4-wheel disc brakes (All 4x2 models).
- Cruise control.



Wide cab range.

The N Series wide cab range starts with the 110kW (150PS) NNR models and goes through to the 114kW (155PS) AND 140kW (190PS) NQR models. Also available are 4x2, Crew cab, 4x4 and ready-to-go tipper options.

- Isuzu 3.0 litre 110kW (150PS), 5.2 litre 114kW (155ps) or 140kW (190PS) diesel engine.
- 6-speed manual, 5-speed AMT and 6-speed AMT options available depending on model.
- Short, medium and long wheelbases.
- Integrated climate control (NPR, NQR models).
- Isuzu Electronic Stability Control with 4-wheel disc brakes (except NPS 4x4 models).
- Driver's suspension seat (NPR single cab models).

- First-class cabs come standard with three seats (seven seats in crew cabs).
- Chrome grille and fog lamps on all NPR and NQR models, excluding factory tipper models.
- Isuzu multimedia system with 6.2 inch screen
- Ample storage and drink holders.
- Driver and passenger airbags.
- Cruise control.

*Selected models only.



AWD / 4x4 Range.

Need a truck that can tackle the road, even when there isn't a road? Isuzu N Series 4x4 and all-wheel-drive options flatten the steepest hills and make light work of loose gravel.

- 4,500kg 7,500kg GVM range
- Isuzu diesel engines in two ratings. 110kW (150PS) or 114kW (155PS)
- 5-speed manual or 5-speed AMT.
- First-class cabs come standard with three seats (seven seats in crew cabs).
- On demand part-time all wheel drive controlled by viscous coupling on NLS models.
- Part time 4WD on NPS models.
- Isuzu multimedia system with 6.2 inch screen.
- Cruise control and multi-info display.
- Single and Crew cab variants available

DON'T MISS A THING.

Often find yourself navigating tight spaces? With Isuzu's optional* camera system providing near 360° vision, you'll be all over it. Literally. You can have cameras in four different positions, all operating through a unique multi-view digital touchscreen audio-visual unit. So it shares the load of manoeuvring in tight spots.

*At additional cost.





CARRY LOADS IN THE CAB.

Cabs are anything but afterthoughts with Isuzu. For instance, you'll find stacks of storage for all your stuff, along with heaps of room for you and your workmates as well, including generous stretch-out legroom. All in all, it's a very comfy and accommodating place to be. You'll also notice the fluorescent interior lamp, particularly helpful for early or late starts (single cab only).



MULTIMEDIA AT YOUR FINGERTIPS.

Our Isuzu Multimedia System with 6.2 inch screen puts the ultimate cab infotainment system at your fingertips. Navigate through the simple menu to play your favourite songs or (digital) station, or, for even greater convenience and safety, use voice-controls for many of the functions available. Hands-free Bluetooth is standard, and sat-nav and tyre-pressure monitoring are optional*.

*At additional cost.





A VERY SAFE HAVEN.

All N Series cabs comply with the latest ECE-R29 standard, so they are truly world-class. Double side-intrusion bars, seatbelt pre-tensioners and load-limiters, and driver and passenger airbags are all standard.

CONTROL YOUR SPEED, AND YOUR CLIMATE.

Advanced electronic cruise control is standard and automatic climate control air-conditioning is available in selected models. Just two more ways that Isuzu can help you stay comfortable as you cruise.

REINVENTING THE WHEEL.

The longer your day, the more you'll appreciate ergonomics. Take the steering wheel, for instance. It tilts and telescopes at a touch, so you'll readily arrive at a driving position that's still comfortable at the end of a long shift. And that's just one of Isuzu's clever comforting touches.





PROTECTION PLUS.

Your Isuzu is safer than ever because ABS brakes, ASR (Anti-Skid Regulator) and traction control have all been complemented by Isuzu Electronic Stability Control (IESC)*. If the system detects that your truck is not going where you want it to go, IESC will strategically apply the brakes to steer the truck back on course.

*All 4x2 models.





SEE AROUND CORNERS.

Turning into laneways and driveways, as you know, can be tricky. Especially at night. That's when our clever cornering lamps come into play. Turning on your indicators turns them on as well, while your headlights still aim forwards.



TORQUE CONVERTER AUTOMATED MANUAL TRANSMISSION.

This latest Torque Converter Automated Manual Transmission (TC-AMT) has been designed to suit Australian driving conditions, featuring new motion parking pawl. Available on NLR, NMR and NNR models, the TC-AMT incorporates revised gear ratios and a kick-down control switch on the accelerator which means when you put your foot down, the truck automatically selects a lower gear for more controlled exits from roundabouts, corners and intersections.*





TWENTY-TWENTY HINDSIGHT.

Our twin rear-view mirrors are big, heated and powered, with integrated spotters. Which means it's a case of "objects in mirror are clearer than you think".

CONVENIENCE THAT CLICKS.

As you've read, we've made our cabs easy and safe to get in and out of. Remote, keyless entry and locking make it convenient as well.

And if you're in and out of your truck all day long, it's a feature you'll really appreciate.

DESIGNED BY THE WIND.

The N Series cabs are designed by computer and tested by wind-tunnel. So they're intelligent, energy-efficient, safe and comfortable. And for trucks, surprisingly aerodynamic. Also, their front suspension has been refined and noise levels hushed. All helping make your day go a whole lot smoother.





VERY INTELLIGENT CHOICES.

Here you'll find the basic specifications on our N Series models. To help select the correct model, your ISUZU dealer can build your vehicle in our ISIS computer program to ensure you have a vehicle that is perfect for your application.



SPECIFICATIONS

N Series 4x2 RANGE (single cab)

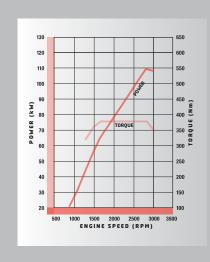
MODEL	CAB	GVM (kg)	GCM (kg)	ENGINE	POWER (kW@RPM)	TORQUE (Nm@RPM)	TRANSMISSION (GEARS/TYPE)	WHEELBASE (mm)
NLR 45-150	Narrow	4,500	8,000	4JJ1-TCS	110 @ 2,800	375 @ 1,600 - 2,800	5-speed manual	Short: 2,490 / Medium: 3,360
NCR 43-130	INdiTOW		8,000				6-speed TC-AMT	
NMR 60/45-150	NMR 60/45-150 Narrow	6,000/ 4500	9,500 / 8,000	4JJ1-TCS	110 @ 2,800	375 @ 1,600 - 2,800	5-speed manual	Short: 2,490
MI-IK 00/43-130	INGITOW	0,000/ 4500	0,000			27.000 - 2,000	6-speed AMT	
NNR 55/45-150		5,500 / 4,500					6-speed manual	
NNR 55/45-150 AMT	Wide	3,300 / 4,300	8,000	4JJ1-TCS	110 @ 2,800	375 @ 1,600 - 2,800	6-speed TC-AMT	Short: 2,795 / Medium: 3,395
NNR 65-150	wide	6,500	6,000				6-speed manual	
NNR 65-150 AMT							6-speed TC-AMT	
NPR 45/55-155							6-speed manual	Short: 2,765 / Medium: 3,365
NPR 45/55-155 AMT	Wide	4,500 / 5,500	8,000 / 9,000	4HK1-TCN	114 @ 2,600	419 @ 1,600 - 2,600	6-speed AMT	31101 t. 2,7 03 7 1 ledidiii. 3,303
MEK 45/55-135 Mill							6-speed AMT	Medium: 3,365
NPR 65/45-190	Wide	6,500 / 4,500	10,000 / 8,000	4HK1-TCC	140 @ 2,600	513 @ 1,600 - 2,600	6-speed manual	Medium: 3,365 + 3,815
NPR 65/45-190 AMT	Wide 0,300 / 4,300	0,000 / 4,000	0 10,000 / 8,000	411111111111111111111111111111111111111	140 @ 2,000	J13 @ 1,000 - 2,000	6-speed AMT	1 ledidiii. 5,305 + 5,015
NPR 75-190	Wide	Wide 7,500	11,000	4HK1-TCC	140 @ 2,600	513 @ 1,600 - 2,600	6-speed manual	- Medium: 3,365 / Long: 4,175 ML 3815
NPR 75-190 AMT							6-speed AMT	
NQR 87/80-190	Wide	Wide 8,700 / 8,000	12,200 / 11,500	4HK1-TCC	140 @ 2,600	513 @ 1,600 - 2,600	6-speed manual	Medium: 3,365 / Long: 4,475
NQR 87/80-190 AMT	wide	6,70076,000	12,200/11,500	4HK1-ICC	140 @ 2,000) JIS @ I,000 - 2,000	6-speed AMT	1 riedium. 5,505 / cong. 4,475

N Series 4x4 RANGE

MODEL	CAB	GVM (kg)	GCM (kg)	ENGINE	POWER (kW@RPM)	TORQUE (Nm@RPM)	TRANSMISSION (GEARS/TYPE)	WHEELBASE (mm)
NLS 45-150 AWD			6,000 (off-road)					Short: 2,740
Tipper	Narrow	4,500	7,000 (011-10ad)	4JJ1-TCS	110 @ 2,800	375 @ 1,600 - 2,800	5-speed manual	311011. 2,740
Crew			7,000 (0111000)					Medium: 3,360
NPS 75 155 AMT 4x4	Wide	7,500 / 4,500	8,000 / 10,000	4HK1-TCN	114 @ 2,600	419 @ 1,600 - 2,600	5-speed manual + 5-speed AMT	Medium: 3,395
Crew	wide	6,500	10,000	4HKI-IUN	114 @ 2,600	419 @ 1,000 - 2,600	5-speed Hallual + 5-speed AMT	rieululli. 5,535

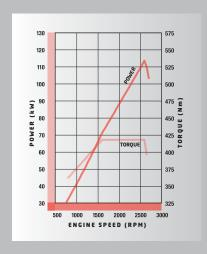
WARRANTIES[†]

MODEL	VEHICLE	ENGINE	CABIN PERFORATION CORROSION	2 YEAR EXTENDED CARE WARRANTY^°
NMR	3 years or 100,000 kilometres or 2,000 hours		3 years Unlimited kilometres	5 years or 250,000 kilometres



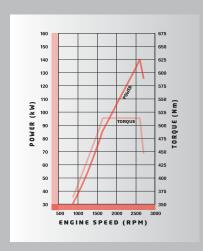
4JJ1-TCS

4JJ1-TCS produces 110kW power and 375Nm torque and is standard on NLR, NLS and NNR models.



4HK1-TCN

4HK1-TCN produces 114kW power and 419Nm torque and is standard on NPR 45/55 and NPS models.



4JJ1-TCS

4HK1-TCC produces 140kW power and 513Nm torque on selected NPR models and is standard on NOR models.

N Series TIPPER RANGE

MODEL	CAB	GVM (kg)	GCM (kg)	ENGINE	POWER (kW@RPM)	TORQUE (Nm@RPM)	TRANSMISSION (GEARS/TYPE)	WHEELBASE (mm)
NLR 45-150	Narrow	4,500	8,000	4 1-TCS	110 @ 2,800	375 @ 1,600 - 2,800	5-speed manual	Short; 2.490
NLK 45-150	INdiTOW	4,500	6,000	4)]1-1C3	110 @ 2,800	375@1,600-2,800	6-speed TC-AMT	SHOLE 2,490
NLS 45-150	Narrow	4,500	6,000 (off-road) 8,000 (on-road)	4JJ1-TCS	110 @ 2,800	375 @ 1,600 - 2,800	5-speed manual	Short: 2,740
NMR 60/45-150	Narrow	arrow 6.000 / 4.500	9,500 / 8,000	4JJ1-TCS	110 @ 2,800	375 @ 1,600 - 2,800	5-speed manual	Short: 2,490
NPIK 00/45-150	INdiTOW	0,000 / 4,300	9,300 / 6,000				6-speed AMT	
NPR 45/55-155	Wide	4,500 / 5,500	8,000 / 9,000	4HK1-TCN	114 @ 2,600	419 @ 1,600 - 2,600	6-speed manual	Short: 2,765
NPR 65/45-190	- Wide	Wide 6,500 / 4,500	10,000 / 8,000	4HK1-TCC	140 @ 2,600	513 @ 1,600 - 2,600	6-speed manual	Medium: 3,365
Crew								Long: 4,175
NPR 75-190	Wide	7,500	11,000	4HK1-TCC	140 @ 2,600	513 @ 1,600 - 2,600	6 -speed manual	Medium: 3,365
NQR 87/80-190	Wide	8,700 / 8,000	12,200 / 11,500	4HK1-TCC	140 @ 2,600	513 @ 1,600 - 2,600	6-speed AMT	Medium: 3,365

N Series CREW CAB RANGE

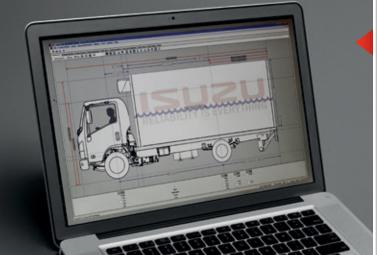
MODEL	САВ	GVM (kg)	GCM (kg)	ENGINE	POWER (kW@RPM)	TORQUE (Nm@RPM)	TRANSMISSION (GEARS/TYPE)	WHEELBASE (mm)
NNR 45-150	Wide	4,500	8,000	4JJ1-TCS	110 @ 2,800	375 @ 1,600 - 2,800	6-speed manual 6-speed TC-AMT	Medium: 3,365
NLS 45-150 AWD	Narrow	4,500	6,000 / 7,000	4JJ1-TCS	110 @ 2,800	375 @ 1,600 - 2,800	5-speed manual	Short: 2,740
NPR 65/45-190 NPR 65/45-190 AMT	Wide	6,500 / 4,500	10,000 / 8,000	4HK1-TCC	140 @ 2,600	513 @ 1,600 - 2,600	6-speed manual 6-speed AMT	Long: 4,175
NPS 75 155 AMT Crew	Wide	7,500 / 4,500	11,000	4HK1-TCN	114 @ 2,600	419 @ 1,600 - 2,600	5-speed manual + 5-speed AMT	Medium: 3,395
NPR 65/45-190 Tipper	Wide	6,500 / 4,500	10,000	4HK1-TCC	140 @ 2,600	513 @ 1,600 - 2,600	6-speed manual	Long: 4,175
NPR 45/55-155 NPR 45/55-155 AMT	Wide	4,500 / 5,500	11,000	4HK1-TCN	114 @ 2,600	419 @ 1,600 - 2,600	6-speed manual 6-speed AMT	Long: 4,175
NQR 87/80-190 NQR 87/80-190 AMT	Wide	8,700 / 8,000	12,200 / 11,500	4HK1-TCC	140 @ 2,600	513 @ 1,600 - 2,600	6-speed manual 6-speed AMT	Long: 4,475

Note: The above chart is a brief representation of the chassis specifications within the Isuzu N Series model range. For a detailed understanding of the model and specification specifi

Isuzu Care.

Reliability means so much more than just a mechanically reliable truck. Isuzu Care is the most comprehensive customer care truck programme ever seen in Australia, offering a suite of innovative support services and a level of customer care that's setting new industry standards. Wherever you are, Care's as close as a Freecall to 1800 035 640.





ISIS.

Isuzu Sales Information System (ISIS for short) is a software program the dealer will use to help you select the right truck and body for your application. Once it's been programmed with your requirements, ISIS simulates how the truck will perform in terms of its weight distribution, available power and other performance characteristics. So with ISIS, you're sure to find your most suitable match.

ISUZU EXTENDED CARE.

Isuzu Extended Care* provides a two-year extension to Isuzu's three-year factory warranty. As well as the five-year factory warranty, you'll also receive five years of Isuzu's customer care programme and Isuzu Assist. Available when you buy your truck, it's the ultimate peace-of-mind.

*At additional cost.



ISUZU ROADSIDE ASSIST.

Isuzu Assist is a 3-year, 24-hour roadside assistance program that comes at no extra cost with all new Isuzu trucks. And while our trucks are renowned for their reliability, even if you run out of fuel,

lose your keys, get a flat tyre (or battery), Isuzu Assist will be there to sort it out. Just Freecall 1800 947 898.



MAKE STRESS FREE SERVICING A PRIORITY.

There is nothing more crucial than maintaining a healthy fleet, so we've created a 'stress free' service in Isuzu Priority*. Knowing that the lifeblood of your business is under control, and in the best hands, provides true peace of mind and allows you to spend more time doing what you do best – building and growing your business.

*At additional cost.

ISUZU

PRIORITY SERVICE AGREEMENTS







isuzu.com.au

ISUZU AUSTRIAL LIMITED ABIN 9.7 UND 902.57.2 (TAL.). The information in this brochure was correct at time of printing, but all measurements, specifications and equipment are subject to change without notice. Bodies and equipment featured in this brochure may have changed, may not be genuine accessories and are available at an additional cost. IAL may make changes at any time without notice, in prices, colours, materials, equipment and models. IAL makes all reasonable attempts to ensure the availability of all vehicles and equipment. The information in this brochure is general in nature. Your Isuzu Truck Dealer can confirm all measurements, specifications and vehicle/equipment availability upon request. Any body illustrated is not necessarily standard equipment. AUG2020 FSA/ISZ12781